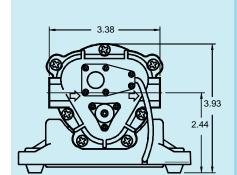
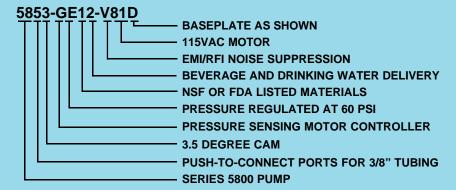
## **AQUAJET 5800 SERIES PUMP**

Model: 5853-GE12-V81D



## **IDENTIFYING THE PART NUMBER:**



## **SPECIFICATIONS:**

■ MOTOR:

.58

6.70

.45

1.85

2.50

TYPE: 115 VAC, Permanent Magnet, Totally Enclosed, Non-Ventilated

LEADS: 18 AWG, 6' Long Power Cord

TEMP. LIMITS: For User Safety, Optimal Performance, and

Maximum Motor Life, This Motor is Equipped with a Thermal Protector that Limits the Motor Shell Temperature to 145°F (63°C), as Shown on the Heat

Rise Graph.

DUTY CYCLE: See Heat Rise Graph

PRESSURE CONTROLLER: Factory Set to Approximately 60 PSI.

■ PUMP DESIGN: 3 Chamber Diaphragm Pump, Self Priming,

Capable of Being Run Dry

■ TYPICAL APPLICATION: Beverage and Drinking Water Delivery

■ MATERIALS:

PUMP HOUSINGS: Polypropylene
VALVES: EPDM
DIAPHRAGM: Santoprene
FASTENERS: Stainless Steel
CONTROLLER HOUSING: Aluminum

■ LIQUID TEMPERATURE: 140°F (60°C) Max.

■ PUMP CERTIFICATIONS: NSF Standard 58

■ PRIMING CAPABILITIES: 9 Feet

WEIGHT: 6 lbs.

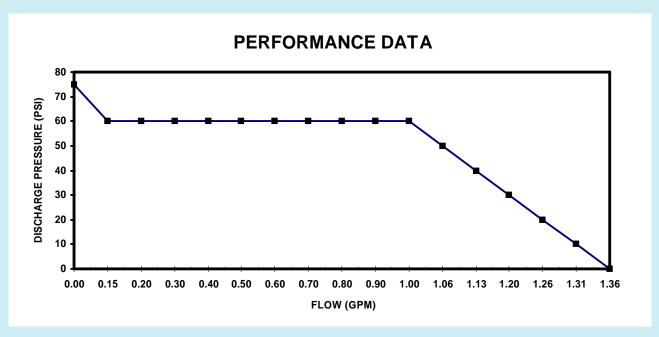
5.25



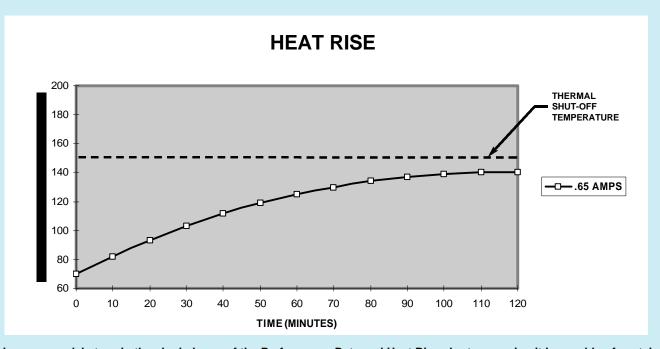
Aquatec International, Inc. 17422 Pullman, Irvine, CA 92614 Sales: 949-225-2200 Fax: 949-225-2222 www.aquatec.com

## **AQUAJET 5800 SERIES PUMP**

Model: 5853-GE12-V81D



PERFORMANCE MEASURED WITH FLOODED INLET (0 PSI), 70°F (21°C) AMBIENT AND WATER TEMPERATURE, AND VOLTAGE CONTROLLED AT 115 VAC. FLOWS WERE RECORDED AFTER TEMPERATURES HAD STABILIZED. POSITIVE INLET PRESSURE WILL INCREASE THE MAXIMUM FLOW AT THE REGULATED DISCHARGE PRESSURE. MAXIMUM INLET PRESSURE IS 60 PSI.



This pump model stays in the shaded area of the Performance Data and Heat Rise charts, meaning it is capable of sustaining continual running, at any of the above listed pressures, without shutting down to allow the motor to cool. To conserve wearing parts, however, the pump should only operate as needed.

ALL PERFORMANCE AND HEAT RISE FIGURES ARE APPROXIMATE. ACTUAL VALUES WILL VARY WITH AMBIENT CONDITIONS.